$C R A F T + M A I N^{*}$ FLÜSH GUARD^{*}

DEVEN™ COMPLETE 2-PIECE TOILET

TL-5800BFH-RW 4.8 Lpf / 1.28 GPF Round Toilet Includes: Slow-Close Seat, Floor Bolts, and Wax Ring

Specifications:

- White vitreous china
- FLUSH GUARD[™] overflow protection
- 17" Plus Height™ ADA bowl
- Chrome tank lever
- Siphon jet flush action
- 2" Fully glazed ball pass trapway
- 3" flush valve
- 12" rough-in
- Pre-installed tank bolts for a quick connection
- Extra large footprint covers floor marks
- Works with standard plumbing; no special installation required for overflow feature
- Total package with slow-close plastic seat, wax ring, and floor bolts included
- Specially designed for the use of persons who are blind or have other disabilities
- 100% factory flush tested

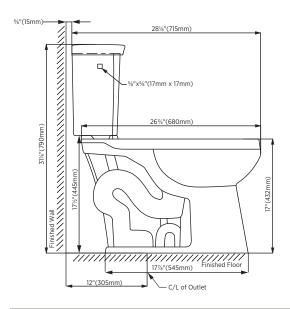
Overall Dimensions:

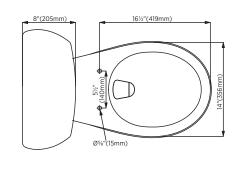
454mm (W) x 715mm (D) x 790mm (H) 17%" (W) x 28%" (D) x 31%" (H)

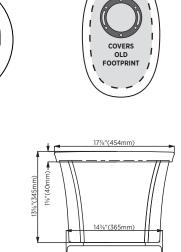
Compliance Certifications:

Meets or exceeds the following specs:

- IAPMO cUPC GREEN
- ASME A112.19.2 / CSA B45.1-2013
- ANSI A117.1 & ADA Guidelines
- MaP tested 1000g
- WaterSense
- IGC 252

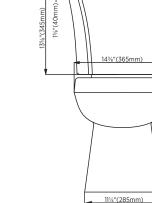






EXTRA LARGE

FOOTPRINT













Notes:

Important: Dimensions of fixtures are nominal and may vary within the range of tolerances established by ANSI standard A112.19.2. These measurements are subject to change or cancellation. No responsibility is assumed for use of superseded or voided pages.

.ÜSH GUARD[™]

ANTI-OVERELOW TOUETS

BUILT-IN

OVERFLOW DRAIN

2024-01-18